

DIN Rail Mount - 17.5 mm / 35 mm 3-phase voltage control H3USN Part number 84873221



- H3US and M3US relays control, on 3-phase networks :
- overvoltage between phases,
- undervoltage between phases
- The H3USN relay controls, on 3-phase networks :
- overvoltage between phases and neutral,
- undervoltage between phases and neutral,
- loss of neutral
- Multi-voltage Products
- Controls its own supply voltage
- True RMS measurement
- LED status indication

num	

Туре	Function	Nominal voltage (V)	Output
84873221 H3USN	Over and undervoltage between phases and neutral / loss of neutral	3 x 120 →3 x 277 V AC*	2 single changeover relays / one per threshold

Specifications

2	n	n	к	
Ju	μ	μ	IJ,	,

AC supply voltage frequency	50 / 60 Hz ±10 %
Galvanic isolation of power supply/measurement	No
Immunity from micro power cuts	20 ms

Inputs and measuring circui

inputs and measuring circuit	
Frequency of measured signal	50 →60 Hz ±10 %
Max. measuring cycle time	150 ms/True RMS measurement
Fixed hysteresis	2 % of Un (M3US, H3US)
Display precision	± 3 % of the displayed value
Repetition accuracy with constant parameters	± 0,5 %
Measuring error with voltage drift	< 1 % across the whole range
Measuring error with temperature drift	0,05 % / °C
Fixed hysteresis Display precision Repetition accuracy with constant parameters Measuring error with voltage drift	2 % of Un (M3US, H3US) ± 3 % of the displayed value ± 0,5 % < 1 % across the whole range

Timing

Delay on threshold crossing	0,3 →30 s (0, +10 %)
Repetition accuracy with constant parameters	±3%
Reset time	1500 ms
Delay on pick-up	500 ms
Alarm on delay time max.	200 ms

Output

Type of contacts	No cadmium
Maximum breaking voltage	250 V AC/DC
Max. breaking current	5 A AC/DC
Min. breaking current	10 mA / 5 V DC
Electrical life (number of operations)	1 x 10 ⁵
Breaking capacity (resistive)	1250 VA AC
Maximum rate	360 operations/hour at full load
Operating categories acc. to IEC/EN 60947-5-1	AC 12, AC 13, AC 14, AC 15, DC 12, DC 13, DC 14
Mechanical life (operations)	30 x 10 ⁶

Insulation

Nominal insulation voltage IEC/EN 60664-1	400 V
Insulation coordination (IEC/EN 60664-1)	Overvoltage category III: degree of pollution 3
Rated impulse withstand voltage (IEC/EN 60664-1)	4 KV (1,2 / 50 µs)
Dielectric strength (IEC/EN 60664-1)	2 kV AC 50 Hz 1 min
Insulation resistance (IEC/EN 60664-1)	> 500 MΩ / 500 VDC

General characteristics

General Characteristics	
Display power supply	Green LED
Mounting	On 35 mm symmetrical DIN rail, IEC/EN 60715
Mounting position	All positions
Material : enclosure plastic type VO to UL94 standard	Incandescent wire test according to IEC/EN 60695-2-11
Protection (IEC/EN 60529)	Terminal block : IP 20 Casing : IP30
Connecting capacity IEC/EN 60947-1	Rigid: $1 \times 4^2 - 2 \times 2.5^2 \text{ mm}^2$ $1 \times 11 \text{ AWG} - 2 \times 14 \text{ AWG}$ Flexible with ferrules: $1 \times 2.5^2 - 2 \times 1.5^2 \text{ mm}^2$ $1 \times 14 \text{ AWG} - 2 \times 16 \text{ AWG}$
Max. tightening torques IEC/EN 60947-1	0,6 →1 Nm / 5,3 →8,8 Lbf.Ft
Operating temperature IEC/EN 60068-2	-20 →+50 °C

02/11/2015 www.crouzet.com -40 →+70 °C

Humidity IEC/EN 60068-2-30	2 x 24 hr cycle 95 % RH max. without condensation 55 °C
Vibrations according to IEC/EN60068-2-6	10 →150 Hz, A = 0.035 mm
Shocks IEC/EN 60068-2-6	5 g
Standards	
Product standard	IEC/EN 50178
Electromagnetic compatibility (EMC)	IEC/EN 61000-6-1, IEC/EN 61000-6-2, IEC/EN 61000-6-3, IEC/EN 61000-6-4
Certifications	CE, UL, CSA, GL
Conformity with environmental directives	RoHS

Supply

Supply voltage Un	3 x120 →3 x 277 V AC *
Voltage supply tolerance	-20 % / +20 %
Operating range	96 →332 V AC
Power consumption at Un	3,9 VA in AC

Inputs and measuring circuit

Measurement ranges	96 →332 V AC
Selection of phase-phase nominal voltage Un	120-127-220-230-240-260-277
Voltage threshold adjustment	Undervoltage -2 \rightarrow -20 % of selected Un Overvoltage 2 \rightarrow 20 % of selected Un

Output

Type of output	2 single pole changeover relays / one per threshold
General characteristics	
Di la la	OV # 150 /

Display relay	2 Yellow LED (one per output)
Casing	35 mm
Weight	130 g

Comments

Accessories

Description	Code
Removable sealable cover for 35 mm casing	84800001

Principles



Overview

3-phase voltage controllers which monitor :

- Undervoltage, adjustable from -20 to -2 % of Un
- Overvoltage, adjustable from 2 to 20 % of Un
- Presence of the neutral (H3USN only)

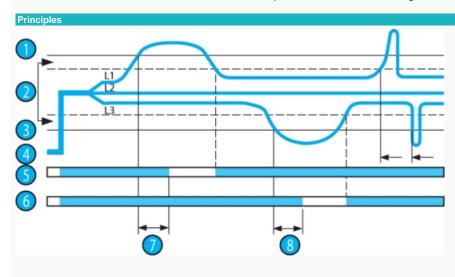
Measurements are taken between Phases for the H3US - M3US and between Phases and Neutral for the H3USN

Faults are signalled via LEDs, distinguishing the origin of the fault (one LED for the upper threshold, one LED for the lower threshold).

Voltage selector switch: Set the selector switch to the 3-phase network voltage Un.

The position of this selector switch is only taken into account when the unit is powered up.

If the switch position changes while the unit is operating, all the LEDs flash but the product continues to work normally with the voltage selected on energisation prior to the change of position. The LEDs return to their normal state if the switch is reset to its initial position defined before the last energisation.



Operating principle

The relay monitors its own supply voltage.

02/11/2015 www.crouzet.com

It controls:

- Undervoltage, adjustable from 2 to 20 % of Un (-2 to -12 % over the 3 x 220 V range due to the minimum voltage 194 V AC)
- Overvoltage, adjustable from + 2 to +20 % (+2 to +10 % over the 3 x 480 V range due to the maximum voltage 528 V AC). Each threshold has its own time delay with independent setting between 0.3 and 30 s.

In the event of a voltage fault, the corresponding relay (one undervoltage output/one overvoltage output) opens at the end of the time delay set by the user.

In the event of phase failure, both relays open instantaneously, without waiting for the end of the time delay. The two relay LEDs go out.

H3USN

The relay monitors its own supply voltage.

It controls:

- Presence of the neutral
- Undervoltage, adjustable from -2 to -20 % of Un,
- Overvoltage, adjustable from +2 to +20 %.

Each threshold has its own time delay with independent setting between 0.3 and 30 s.

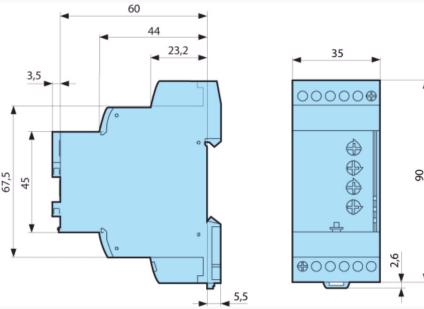
In the event of a voltage fault, the corresponding relay (one undervoltage output/one overvoltage output) opens at the end of the time delay set by the user.

If neutral is lost, both relays open instantaneously and the corresponding LED is extinguished, without waiting for the end of the time delay. The two relay LEDs are extinguished.

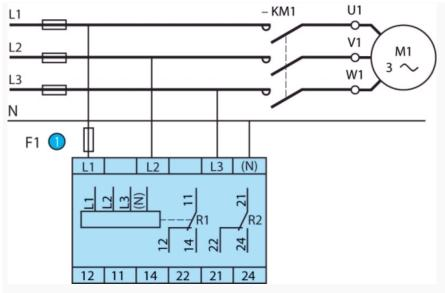
No	Legend
0	Overvoltage
②	Hysteresis
③	Undervoltage
0	Phases L1, L2, L3
6	Relay R1
0	Relay R2
0	Overvoltage threshold delay
0	Undervoltage threshold delay

Dimensions (mm)





H3USN



N°	Legend
•	100 mA fast-blow fuse or cut-out

Connections

CA 84873221



× CA 84873221



- Customisable colours and labels
- Single voltage in the generic range
 Fixed or adjustable time delay
 Adjustable fixed hysteresis
 Adaptations dedicated to M3US:

- Fixed threshold in the generic range
- Adaptations dedicated to H3US:
- Fixed threshold in the generic range
- Adaptations dedicated to H3USN:
- Fixed overvoltage threshold in the generic range
 Fixed undervoltage threshold in the generic range